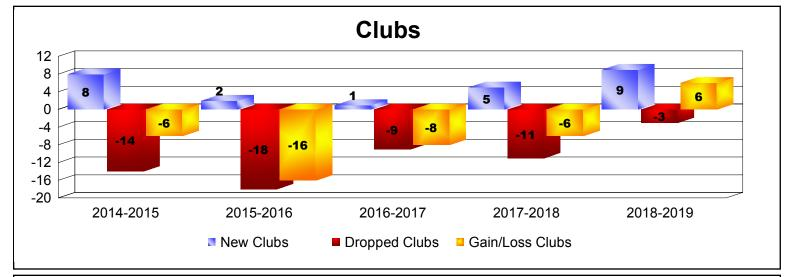
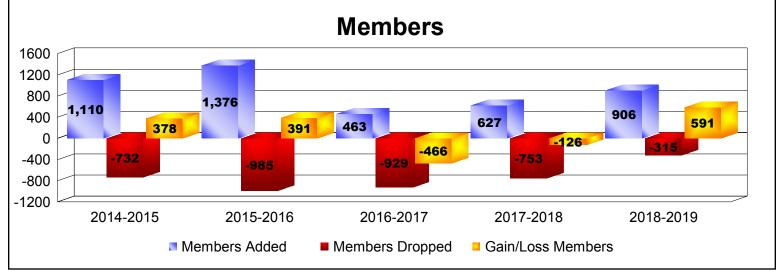
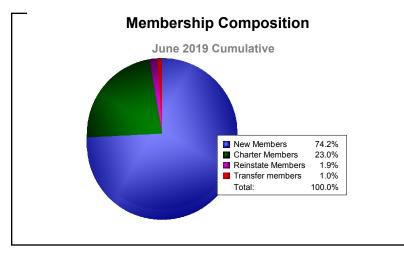
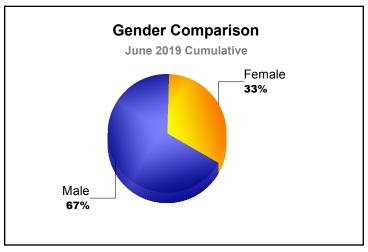
District 324A8 As of June 2019 Cumulative

Year	New Clubs	Dropped Clubs	Gain/ Loss Clubs	New Members	Charter Members	Reinstate Members	Transfer Members	Total Member Added	Total Members Dropped	Gain/ Loss Members
2014-2015	8	-14	-6	619	442	25	24	1110	-732	378
2015-2016	2	-18	-16	656	389	276	55	1376	-985	391
2016-2017	1	-9	-8	275	74	74	40	463	-929	-466
2017-2018	5	-11	-6	381	147	90	9	627	-753	-126
2018-2019	9	-3	6	672	208	17	9	906	-315	591
Average	5	-11	-6	521	252	96	27	896	-743	154









MBR0065 Page 1 of 1 10/3/2019 3:09:49PM